# AUTOMATIC ENGINE CONTROL WITH LEDS FOR DIESEL/GAS ENGINES 120VAC SPEED INPUT

The ECU-67 engine control provides complete automation and safety monitoring of a gas or diesel engine. A built in AC Voltage level speed switch controls starter disengagement and overspeed protection. Glow Signal is included that allows for pre-heat cycle. Zero power draw in off condition. Front protruding LEDS are standard on this version.

**ECU®- 67** 

VERSIONS FOR 12 OR 24 VDC

### **APPLICATIONS:** Generator Control Panels, Automatic Engine Systems

#### **FEATURES:**

- Loss of AC detection during cranking
- Multi-crank mode
- 120VAC speed switch built in
- Grounded HWT/LOP inputs
- Low oil pressure and high water temp override during cranking
- Glow Hold before start with smart load control
- Wide temperature range -40C to +85C
- Epoxy encapsulated module for excellent field reliability
- LED lamp outs
- 15 AMP Relays for control outputs

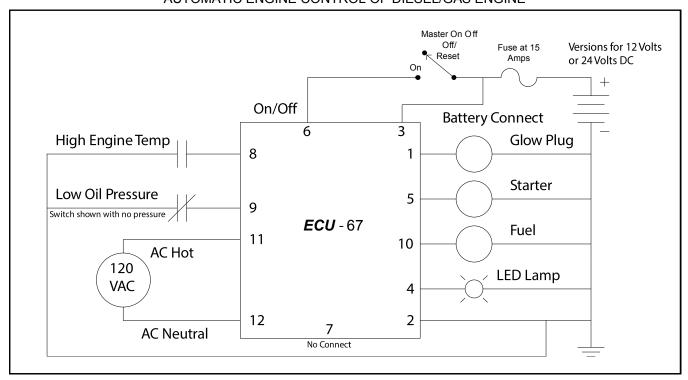


## **ECU**<sup>®</sup>-67 A COMPLETE AUTOMATIC ENGINE CONTROL

The ECU-67 automatically glow holds, cranks, starts and monitors an engine for Overcrank, High Water Temperature and Low Oil Pressure. All Adjustments are Factory Set. A built in speed switch uses the Generators AC Voltage (120VAC RMS) to monitor engine speed for crank disconnect and overspeed. The bypass timer/logic assures Low Oil Pressure and High Water Temp override during the crank period and an additional adjustable period after crank disconnect. The ECU-67 monitors the AC signal for problems during cranking. The unit automatically alternates the Glow Plug Signal and Starter Signal so that total current carried by the unit is in proper range.

ECU® IS A REGISTERED TRADEMARK OF ENGINEERING CONCEPTS UNLIMITED, INC. P.O. BOX 250 - 8950 TECHNOLOGY DRIVE - FISHERS, IN 46038 Voice 317-849-8470 Fax 317-849-6475 www.ecu-engine-controls.com

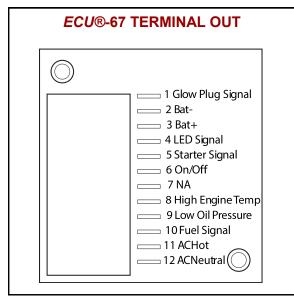
## SAMPLE ECU®-67 APPLICATION: AUTOMATIC ENGINE CONTROL OF DIESEL/GAS ENGINE



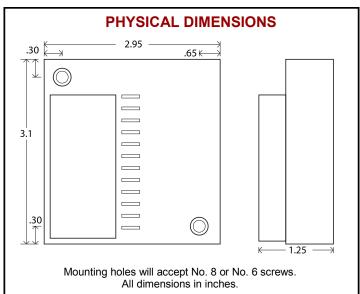
The above illustrates the ECU-67 engine control with an energized to run engine. If you close the Master Switch to On the Glow Plug Relay is energized for a pre-set time then it turns off and then the Fuel and Starter Relays are energized causing the engine to begin crank cycling. If the engine does not start in the factory set allotted time Overcrank Fault occurs, and the Fuel and Starter Relays are turned off. If during cranking the internal speed switch detects a speed equal to or above the Factory Set Crank Disconnect Setting the Starter Relay turns off, the LOP/HWT delay timer is initiated. After this delay period if the LOP or HWT switch closes the engine will shutdown immediately. To clear a fault condition place the Master On/Off switch in the Off position.

SPECIFICATIONS: AC Voltage Range - 1 to 135 Volts RMS, 1-70 HZ

DC Voltage Range 12 Volt Version 9 to 15 VDC, 24Volt 19 to 30VDC Max Combined Total Current Draw - 15 AMPS MAX (.250 Push On Terminal Limit) LED Signal - 100mA AMP MAX, Crank Terminate 20 Hz, Over Speed 68 Hertz



ORDERING INFORMATION: ORDER BY SPECIFYING: *ECU*®-67



**ECU®** IS A REGISTERED TRADEMARK OF **ENGINEERING CONCEPTS UNLIMITED, INC.**